

Profile Finishes & Colors



Finishes - Aluminum

Α	ACB/ACG	ACGB
Aluminum	Bright or polished chrome anodized aluminum	Brushed chrome anodized aluminum
AE	ATG	ATGB
Satin anodized aluminum	Polished nickel anodized aluminum	Brushed nickel anodized aluminum
AT	AKG	AKGB
Satin nickel anodized aluminum	Polished copper anodized aluminum	Brushed copper anodized aluminum
AK	AMG	AMGB
Satin copper anodized aluminum	Polished brass anodized aluminum	Brushed brass anodized aluminum
AM	AGSG	AGRB
Satin brass anodized aluminum	Bright black anodized aluminum	Brushed graphite anodized aluminum
AGR	AGSB	ABGB
Graphite anodized aluminum	Brushed black anodized aluminum	Brushed antique bronze anodized aluminum

Sample images provided may not reflect the exact look of the finished profile. Despite every effort made to ensure the accuracy of colors and finishes, some colors (particularly metallic finishes), may vary. Please contact our Customer Support team to obtain a sample for an exact finish match. **USA:** 800 472-4588 **Canada:** 800 667-8746

Finishes - Stainless Steel and Brass



COORS - Textured Color-coated Aluminum Schluter®-TRENDLINE

MBW	TSC	TSG
Matte white	Cream	Pewter
TSI	TSB	TSLA
lvory	Beige	Light anthracite
	-	-
TSBG	TSR	TSDA
TSBG Greige	TSR Rustic brown	TSDA Dark anthracite
10		

COORS - PVC and Color-coated Aluminum
















								Anodiz	zed Alumin	um							
Finishes Products	А	ABGB	ACB	ACG	ACGB	AE	AGR	AGRB	AGSB	AGSG	AK	AKG	AKGB	AM	AMG	AMGB	AT
Edge-protect	tion and tr	ansition pr	ofiles for fl	loors										1			
SCHIENE		3		3		3											3
DECO																	
RENO-T																	
RENO-TK																	
RENO-U																	
RENO-RAMP/-K																	
RENO-V																	
Finishing and	edge-pro	tection for	walls and	l countert	ops			1			1	1		1			
JOLLY		3		3		8											3
QUADEC				3													
QUADEC-K																	
QUADEC-FS																	
RONDEC				3		3											3
RONDEC-DB						8											[
RONDEC-STEP																	
RONDEC-CT																	
FINEC-SQ																	
FINEC																	
INDEC																	
DESIGNLINE																	
DESIGNBASE																	
DECO-DE																	
DECO-SG																	
DECO-SGC																	
SCHIENE-STEP																	
ECK-E/-K																	
ECK-KHK																	
Movement join	nt and cov	/e-shaped	profiles														
DILEX-AHK																	
DILEX-AHKA																	
DILEX-EHK/-HKU																	
DILEX-EDP																	
DILEX-HKS																	
DILEX-KSN																	
DILEX-AKWS																	
DILEX-KSA																	
DILEX-EKSB																	

	Anodized	Aluminum	Stainle	ss Steel	Brass						Textured color-coated Aluminum							
Finishes Products	ATG	ATGB	E	EB	М	MC	MBW	MGS	TSB	TSBG	TSC	TSDA	TSG	TSI	TSLA	TSOB	TSR	TSSG
Edge-prote	ction and	transition	profiles t	or floors									100000000000000000000000000000000000000		100000000000000000000000000000000000000			600/022290000
SCHIENE			3															
DECO																		
RENO-T																		
RENO-TK																		
RENO-U																		
RENO-RAMP/-K																		
RENO-V																		
Finishing an	id edge-p	rotection	for walls	and coun	tertops		1	1			I		1	1	1	1		
JOLLY							3	3	3	3	3	3	3	3	3	3	3	3
QUADEC							3	3	3	3	3	3	3	3	3	3	8	3
QUADEC-K																		
QUADEC-FS																		
RONDEC							3	3	3	8	3	8	3	3	3	3	3	3
RONDEC-DB																		
RONDEC-STEP																		
RONDEC-CT																		
FINEC-SQ																		
FINEC																		
INDEC																		
DESIGNLINE																		
DESIGNBASE				*														
DECO-DE																		
DECO-SG																		
DECO-SGC																		
SCHIENE-STEP																		
ECK-E/-K																		
ECK-KHK																		
A Movement jo	pint and c	ove-shap	ed profile	S														
DILEX-AHK																		
DILEX-AHKA																		
DILEX-EHK/-HKU																		
DILEX-EDP																		
DILEX-HKS					Insert co	olors availat	ole: HB, PC	G, G, and G	S									
DILEX-KSN					Insert co	olors availat	ole: SP, HE	3, C, SG, F0	G, DA, PG,	G, and GS	3							
DILEX-AKWS					Insert co	olors availat	ole: SP, HE	3, PG, G, ar	nd GS									
DILEX-KSA					Insert co	olors availat	ole: HB, PC	G, G, and G	S									
DILEX-EKSB					Insert co	olors availat	ole: HB, PO	G, G, and G	S									

*Anodized aluminum with brushed stainless steel appearance (AEEB). Note: SCHIENE in TRENDLINE textured color-coated aluminum, matte white, and matte black finishes are for floor installations within residential applications only.

	Anodized Aluminum													
Finishes Products	А	ABGB	ACB	ACG	ACGB	AE	AGR	AGRB	AGSB	AGSG	AK	AKG	AKGB	AM
Stair-nosing pr	rofiles													
RONDEC-STEP														
SCHIENE-STEP														
TREP-FL														
TREP-E/-EK														
TREP-G/-GK														
TREP-V														
TREP-SE/-S/-B														
TREP-TAP														
Profiles for res	ilient floor a	nd wall cov	erings											
VINPRO														
							and Color-co		num					
Colors Products	BH		BW	C (PVC o	nly)	DA (PVC only)	l (PVC	G Conly)	G		GM m only)	GS		HB
Finishing and e	edge-protec	ction for wa	lls and counte	ertops										
JOLLY/JOLLY-P	PVC only	/	8											PVC only
QUADEC	PVC only	/							PVC only					PVC only
RONDEC														
A Movement join	t and cove-	shaped pro	files											
DILEX-EKE														
DILEX-BWA														
DILEX-HKW														
DILEX-HK														
DILEX-PHK														
DILEX-BWS														
DILEX-BWB														
DILEX-F														
DILEX-AS														

3 Available in 10' (3.05 m) length. Standard length is 8' 2-1/2" (2.5 m).

		Anod	zed Aluminur	n		Stair		Insert Color									
Finishes Products	AMG	AMGB	AT	ATG	ATGB	E	EB	CG	G	GS	HB	NB	SP	FG	SG	HG	T Transparent
Stair-nosing pr	ofiles						L.										
RONDEC-STEP																	
SCHIENE-STEP																	
TREP-FL																	
TREP-E/-EK																	
TREP-G/-GK																	
TREP-V																	
TREP-SE/-S/-B																	
TREP-TAP																	
Profiles for res	ilient floor ar	nd wall cover	ngs	-	1			•									
VINPRO																	
		· 					nd Color-coated	Aluminu									
Products Colors	HG		PG	QG (Alum only)	(Alu	RB m only)	SB (Alum only)		SG (PVC only	/)	S	SP	(VG Alum only)		W	
Finishing and e	edge-protect	tion for walls	and counter	tops													
JOLLY/JOLLY-P	PVC only																
QUADEC	PVC only																
RONDEC																	
Movement joint	and cove-s	haped profile	es														
DILEX-EKE																	
DILEX-BWA																	
DILEX-HKW																	
DILEX-HK																	
DILEX-PHK																	
DILEX-BWS																	
DILEX-BWB																	
DILEX-F																	
DILEX-AS																	

Note: Due to variations in raw materials and manufacturing, the exact color, shade, and/or texture of individual profiles and related components (e.g., corners, end caps, connectors, etc.) may vary. The customer must inspect the products upon delivery and notify Schluter in writing of any physical damage to the products or nonconformity with the purchase order or invoice.

Schluter[®]-Profiles

SCHIENE

RENO-U

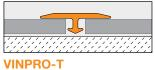
Edge-protection and transition profiles for floors

DECO

Profiles for resilient floor and wall coverings



VINPRO-STEP





VINPRO-STEP-R

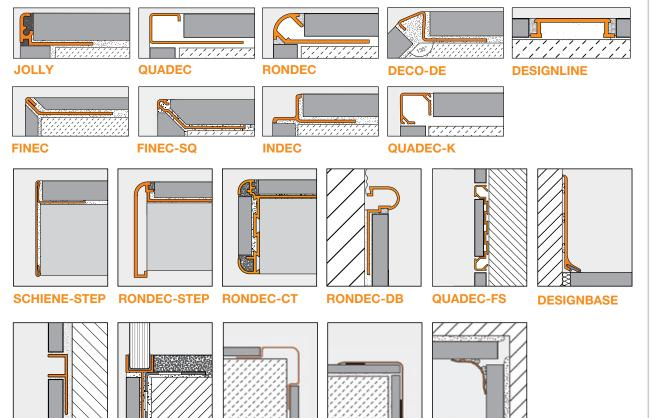


VINPRO-S



RENO-RAMP

.............



ECK-K

ECK-KHK

RENO-T

RENO-RAMP-K

RENO-TK

RENO-V

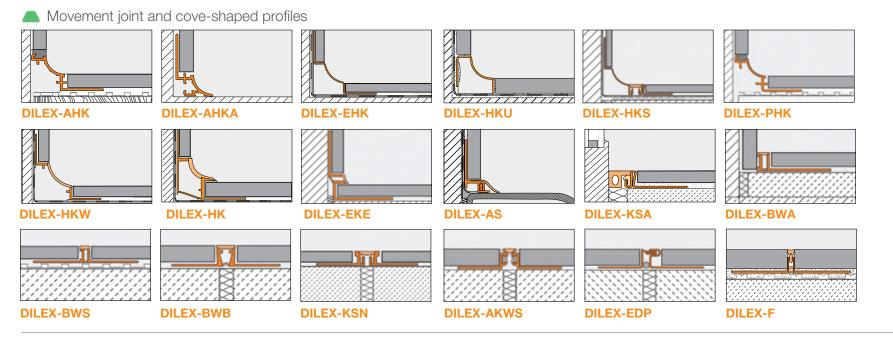


Schluter[®]-RADIUS Products available in radius are: SCHIENE, JOLLY. DECO. and RENO-TK.

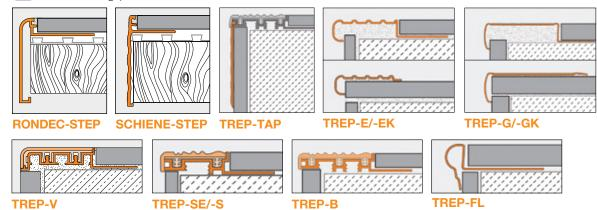
DECO-SGC

DECO-SG

ECK-E



Stair-nosing profiles





Schluter Systems L.P. 📀 194 Pleasant Ridge Rd. | Plattsburgh, NY | 12901-5841 🌭 800-472-4588 Schluter Systems (Canada) Inc. 📀 21100 chemin Ste-Marie | Ste-Anne-de-Bellevue, QC | H9X 3Y8 💊 800-667-8746

🌐 schluter.com